

# Integr8tor v8.1

Ucamco CONFIDENTIAL

# Integrotoros Transformed and the second sec

Ucamco		*	Integr8tor Cockpit v7.1.4-121019 - 7.1.4-21s	LOGGED IN AS: ON HOST:	ron bepc120:8080 [autoflow]	[● EXIT	O PREFERENCES	D HELP					
View:	Ron	Ron 2	Default Layout Queue	JobEditor File	List								Add View
JOB	QUEUE [1	.3] 🛛 🗾	OB EDITOR: [Click to load]							QED: [QED STD E	nglish] 🗾 🛛 QED: [QEI	STD Chinese]	QED: [QED STD German]
	G	-	2 🖬	move job 🔹						QED Repo	ort		Integr8tor
REF	RESH	SUBMIT JO	B MODIFY JOB RESUBMIT J	DB MOVE JOB	ABORT JOB DELETE JO	•							
LOCK		HANDLER	ORIGINAL DATA		LOCATION	PROGRESS	FULL DURATION PRI		INPUT COMMENT	Report Generated on	45800744320000-00.zip Oct 22, 2012 2:07:44 PM	ld. Customer	12 - Auto Analysis Processing Ucamoo
LUCK		HANDLER	Textify.rar		BM Job is OK	Output Generated	04:10 3			Board Id Quote Id		Article Id Input Comment	AutoCAM
	12		45800744320000-00.zip		OED Check Todo's	Review	06:10 3		AutoCAM	Year	2012	ingua comment	
					QED No Image Data				autocam	Single PCB View			
	10		gc02874.zip		QED With Image Data	Review					Tap View		Battom View
										1 land	Jac Ing	641	3 S S
					Edit in Cockpit					R-	19-19-19	E .	5-1
					QED Check Todo's	Review	05:46 3					Þ (•)	(•) c
					QED With Image Data								
			2015-92576D.zip.i8.zip		QED Check Todo's	Review	07:22 3					6	
					Edit in Cockpit					C Print	a distant	Γ. <b>Ε</b> δ	1.71)
			v4rcaf2_117.zip.i8.zip ELESTER_235_OR1.zip.i8.zip		QED Check Todo's	Review Review	02:30 3				Rim		18.1 m
										Summary - General POB Size	296.000 mm x 177.800 m	m Copper Layers	
										PC8 Thickness	1.600 *		Both
										Customer Panel Size SMD Pade Top		Solder Mask Color 76 Legend	Green
										SMD Pads Bottom		0 Legend Color	Yelow
•					_					SMD Density Top	354 SMDH	Paste Pastel Mark	
	_				=					E SMIT Density Bollion			1000
FILE	LIST 🛛	ALL LA	YERS				LAYER I		32001.g01			QED: [SheetOpt	im QED: [QED English
	TALL CO		TO UCAM CHECKPOINT OD	BOUT ODBIN	EDIT QED UPLOAD	export • o EXPORT	pen qel <sup>e</sup> OPEN QI		Â	CAM Rep	ort		Integr8tor
		00-00.zip [		BOOT ODBIN	EDIT QED OPCOND	EAPORI	OPEN QI				45800744320000-00 zip		12 - Auto Analysis Processing
=	_				5001117 FUNCTION						Oct 22, 2012 2:07:59 PM		Usanco
INITL 744320			RENAI 744320		FORMAT FUNCTION mentor netref	N POSITION POL		W (Free )					AdoCAM
744320			744320		gerber paste	top		0.57			3543		
744320			744320		gerber paste	top		- C	ALC: NO POINT	TOP BOTT	DM		
744320			744320		gerber paste	top				P	and the second second		
744320			744320		gerber soldermask		и Б	5 Y		- PI-	CONTRACTOR	2.7	
744320				01_g01	gerber outer	1 positi							
			744000	04 .00									
				_			75						
TOD	D'S [8] 🗵	INPUT	FREMARKS [3] CRITICA	AL REMARKS [0]									
										12.54	1222		
											and the second		
				2001_008									





## Introduction

We are pleased to announce the release of version 8.1 of Integr8tor.

Integr8tor v8.1 has again significant improvements and new functionality, explained in these release notes. Equally important, the quality has been raised and a number of bugs were fixed.

We recommend you to install version 8.1 as soon as possible.



# **Overview of new Functionality**

## Installation

- Streamlined I8 installer with flexible backup options
- FlexNet module is moved to a separate installer
- Support for Windows 8 and Windows Server 2012

## Server

- Integr8tor can now be started as a service
- Definable server port in HotFolder preferences

## Input

- EIA drill format support
- Improved netlist Input
- Gerber Input warnings more intuitive
- More stackups are found automatically due to extra rules and an improved stackup algorithm
- Improved layer registration
- More tool and aperture files are handled
- Default parameters can be defined in defaults.xjd
- Import and retain more data from ODB++

# **Overview of new Functionality**

# Cockpit

- Submit and resubmit job allow selecting the preferred formats (for multi-format jobs)
- Shows all files in Layer Structure Editor
- Redesign of the Sizes Editor
- Shows original file name in Drill Tool Editor
- Allows for editing of the drill tool sizes
- Checks for open jobs when exiting

## Workflow

- Uses the preferred format in multi-format jobs
- Secondary Gerber format files are converted for visualization in multi-format jobs; only the preferred format is used for processing
- Preference key allows to stop after AutoInput



# **Overview of new Functionality**

## QED

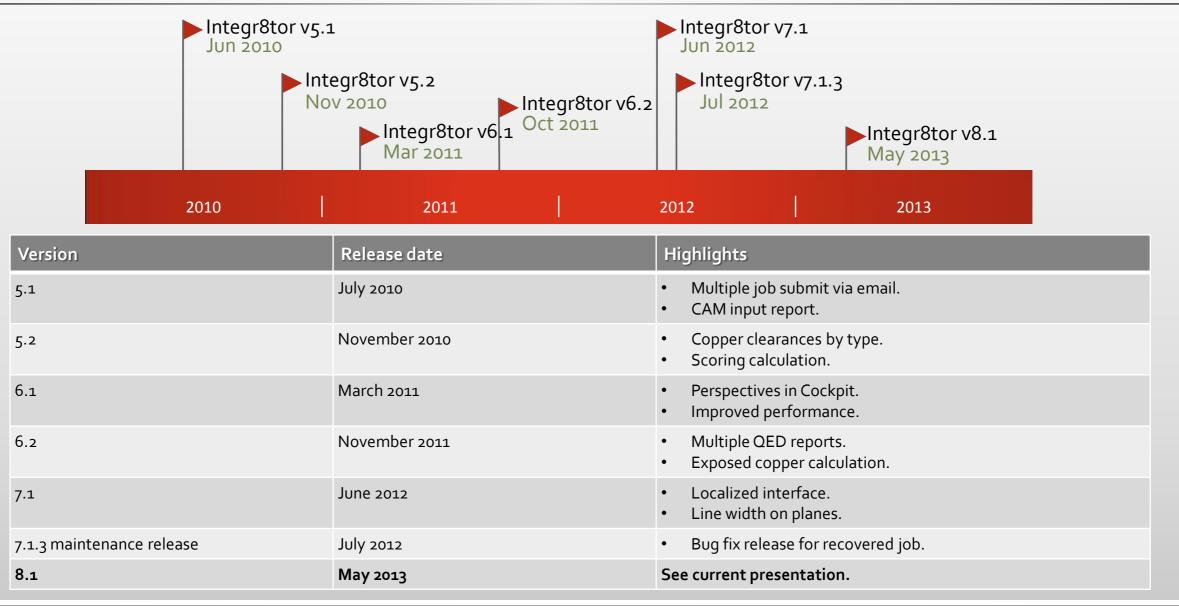
- A dimensioned drawing for all production (working) panels is added to the QED report
- Overlapping vias in sequential boards are reported
- The number of drill holes per sheet in the optional SheetOptimizer is reported
- Warning on plated drills lacking rings at end of span
- Warning on NPTH hitting functional copper

## Output

ODB++ output structured for more convenient processing in Genesis; bypass limitations of Genesis

# Release history

#### Commitment on regular updates

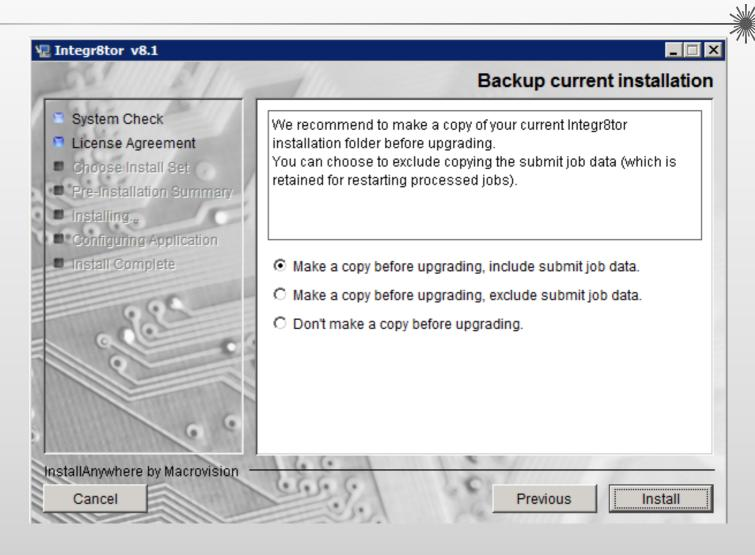




## Installation

#### More productive , less downtime

- You now have the option to exclude the submit job data<sup>(\*)</sup> when backing up the current version before upgrading
- This will dramatically speed up the installation, particularly when you have large amounts of processed data



(\*) The submit job data is stored in the C:\Ucamo\integr8tor directory structure, which is copied during the backup



## Installation

#### More productive, less downtime

- Ucamco application software will now be updated using dedicated product installers. These installers no longer contain the license server setup and maintenance. This function is taken over by the dedicated Ucamco's license installation and upgrade package.
- > Our new-style product installers are smaller in size, faster to download and quicker and easier to install. This supports our aim to bring out regular maintenance releases that are easy to implement.



#### Easier to manage

#### Run Integr8tor as a service

- Modern approach to running "client-server" applications
- > Eliminates the need to have a user "logged" on to the system
- > Integr8tor can now automatically start working after restarting the computer



### Input

#### Several enhancements



- EIA formatted drill files are converted to ASCII for further processing
  - > No longer necessary to have customers do "extra" outputs
- Clearer messages on the incoming Gerber data
  - > Less chance for confusion on what is actually wrong with input files
- More stackups are found automatically due to extra rules and an improved stackup recognition algorithm
  - Less time spend in the Job Editor as more jobs "go green"
- Better layer registration
  - > Less chance that a layer is not registered to the rest of the job
- More tool and aperture files are handled
  - > Less chance that a data set cannot be processed automatically



### Input

#### Several enhancements

- Set defaults like colors and board thickness in the defaults.xjd
  - > Easier customization
- Drill information and attributes in ODB++ are now read and retained
  - > Allows for more complete output
- Netlist input has been improved in both IPC as well as ODB++ data sets
  - Less "false" netlist compare issues
- Original net names displayed in error messages rather numbers only
  - > Easier to discuss netlist issues with customer

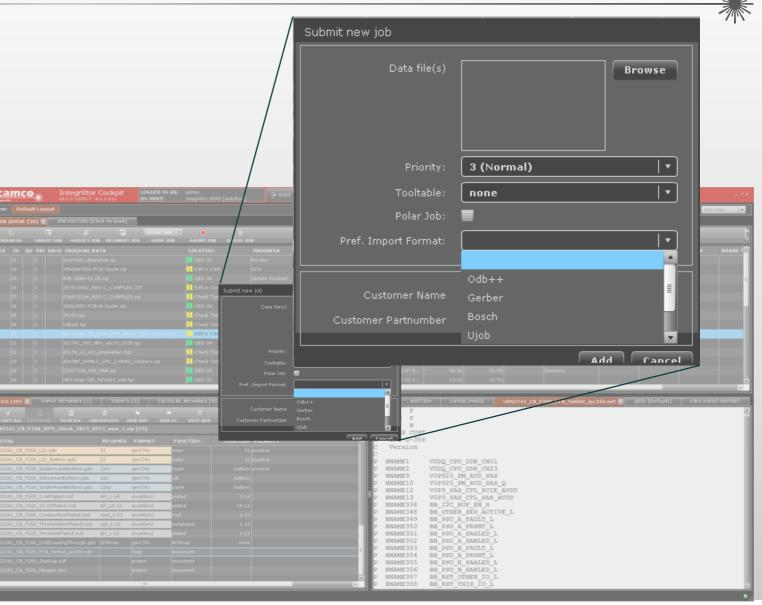




## Cockpit Submit jobs

#### Select the preferred format at submit time

- When an archive contains multiple formats:
  - Gerber
  - ODB++
  - Bosch
  - Ucam Job (Ujob)
  - Ucam DPF
- You can now choose which one to use
- No more separating data manually outside of Integr8tor



#### 

#### » We try harder «

www.ucamco.com

# Cockpit

#### Resubmit a job

 It is now possible to resubmit a job with a different preferred format or other input parameters

Note: This is not the same as moving the job to AutoInput. Doing so will simply process the job again with the same parameters.

- Avoids having to delete the job and submitting it with the correct parameters (e.g. after choosing an incorrect tool table)
- Allows to override the previously chosen Preferred Input Format<sup>(\*)</sup>

	esubmit Job		s
21P.i8.zig	Priority:	3 (Normal) ×	verated
IP.i8.zip	Tooltable:	none I 🔻	verated
A_PCB.il	Polar Job:		
board-w pid board	Pref. Import Format:	· ·	
ord.rar			
	Customer	Ucamco	
	Board Id		verated
	Article Id		
	Quote Id		verated
00-00.zi;	Input Comment		verated
	Year	2012	verated
	Demo Job	No	
-00.zip.il ic_11_rev	User Name	Ron	
)782071_ 7-mod.zi		Resubmit Cancel	



Ucamco 🗤



## **Cockpit** Check on open jobs

If a job is still open when leaving the Cockpit a message will pop up asking what to do.

The message appears only if the job has been edited.

> This avoids accidentally locked jobs





## Cockpit Edit Drill Tool Sizes

- Integr8tor previously allowed for applying a "tool table" to change the drill sizes allowing to perform the analysis with the drill tool sizes rather than the finished hole sizes.
- You can now edit the tool size of the drill tools in the Drill Editor, even if you initially applied a tool table
- This allows to fine-tune sizes once more information (e.g. fab drawings) is available to you.

	Save	Job	Close Job Close Job & Continue													
	DRILL EDITOR															
	pla	ted non-	plated <	10 >	2.54	> m	m mil	inch								
LAYERS		LAYER	INITIAL	PLATING	NR	END DIA	TOOL DIA	UNIT	# HITS	# MOVES						
		drl_1-2	ThruHolePla	plated	4	17.717	21.7	mil	98	0						
		drl_1-2	ThruHolePla	plated	3	35.433	39.4	mil	4	0						
<b>L</b> O		drl_1-2	ThruHolePla	plated	1	39.37	43.3	mil	13	0						
DRILL		drl_1-2	ThruHolePla	plated	2	51.181	55	mil	6	0						
DIALL		npt_1-2	ThruHoleNo	non-plated	5	141.732	141.732	mil	2	o						
SIZES																



## Workflow

#### Handling of multiple data formats in the archive

If an archive contains multiple formats it is now possible to select the preferred format

- The preferred format will be used for further processing
  - The preferred format can be defined in the system preferences
  - The preferred format can also be selected during (re)submit
- > This means you no longer have to manually split these multiple format data sets outside of Integr8tor



## Workflow

#### Handling of multiple data formats in the archive

#### **Customer ZIP-File with multiple formats**

- When choosing ODB++ as the preferred format the other image data will still be converted so you are able to view them in the Cockpit
  - > This is useful e.g. if a fab drawing is provided as RS274X data but is not present as a layer in the ODB++ file
- When choosing RS274X data over ODB++ the matrix file will be converted as a text file
  - This allows to see if the ODB++ file structure contain data that is not otherwise present, e.g. you did not get an Excellon2 file for the drills but the ODB++ is complete
- If the format chosen was no good you can now simply resubmit the data set and choose an alternative format
  - > There is no longer a need to create a new entry in the queue for this



## Workflow

#### Handling of multiple data formats in the archive

G REFRESH	SUBMIT JOB	ی MODIFY JO		од МІТ ЈОВ	move ja MOVE J		ABORT JOB	لللہ DELETE JOI	3			_			
LOCK ID	HANDLER	ORIGINAL D	ATA				LOCATION	I	PROGRESS	FULL D	JRATION	PRIO	USER NAME	ARTICLE ID	INPUT COM
62		ZXY100-U-OF	F-128-A (2	1.4.10).zip	þ		QED Wit	h Image Data	Review		04:24	4 3	Ron		Mixed formats
61		ZXY100-U-OF	F-128-A (2:	1.4.10).zip	2		QED Wit	h Image Data	Review		06:01	3	Ron		Mixed formats
FILE LIST 🗵	ALL LAYE	RS						=			LAY	ER IMAG	E Z ZXY100	)-U-OFF-128-A	_AB.art
ACCEPT ALL CO				DDB OU		(= B IN	EDIT QED	1 UPLOAD	export <b>•</b> EXPORT	open q					
XY100-U-OFF-1	128-A (21.4.1	10).zip [62]													
INITIAL					RE	ENAMED		FORMAT	FUNCTION	POS *					
mt.dpf						sk-T		odb++	soldermask						
p.dpf					Тор	p		odb++	signal						
-vcc.dpf					Inn	ner2		odb++	power_gro						
-sig.dpf					Inn	ner3		odb++	power_gro						
ottom.dpf					Bot	t		odb++	signal						
mb.dpf					Ma	sk-B		odb++	soldermask						
sb.dpf					Leg	jend-B		odb++	legend		[ _ # . #				
ky100-u-off-128-	a_v6_cadnetb	.dpf			Net	tref-B		odb++	netref	=	1	BUTTO IN ADDRESS, 10 ADDRESS W. OF REALING INCOMENTS ON BOTTO PERSONNAL INCOMENTS IN ADDRESS IN REALINGS IN ADDRESS INCOMENTS IN ADDRESS INCOMENTS IN ADDRESS INCOMENTS. INCOMENTS INCOMENTS.	T. Statuene M. St. Jahon Safari, M. Satarija, Mari, M. S.		8(11)5085 m avjeser m os m 1 (464)745 ts d
iatrix								matrix	document		* * *******	CHEN DE-HID GAD I. Mar Man Can Print Market LOA FRI ME REPARTO.	-		
(y100uoff128-a_(	dd.dpf				doc	cument		odb++	document						
rill.dpf					Dri	ll_pt		odb++	plated		-				
out.dpf					Dri	ll_np		odb++	rout		90	TRONIC		20000 00	10011.03.00 ( COPYRIGHT 2010 100-0-017-120-A 9.5.C. 10544 MJ
rofile_pcb.dpf					Out	tline		odb++	outline				0	· · · · · · · · · · · · · · · · · · ·	RoHS
eight_top.dpf					doo	cument_		odb++	document			******	888888	98#	aaf aaaaaf (
(y100uoff128-a_	ab.dpf				doo	cument_		odb++	document						
<b>(y100uoff128-a</b> )					doc	cument	2	odb++	document						
XY100-U-OFF-128								excellon2	document		4 -			Acceleration Reveals     Acceleration     Accelerati	HIGHLO
XY100-U-OFF-128								extern	document		*			CHARACTER LAN	271000 Intel-1-0 25500,7 March
XY100-U-OFF-128	8-ASchemati	ic_Diagrampdi	f.pdf					extern	document		1.4.4	18'313	'z s's s's	2 1 2 2 4 4 4 4	I B B B B B B B B B B B B B B B B B B B
XY100-U-OFF-128	8-A.brd							extern	document						
KY100-U-OFF-128	8-A.dwg							extern	document						
XY100-U-OFF-128								extern	document						
XY100-U-OFF-128								ipc356	document						
XY100-U-OFF-128	8-A.ipc							ipc356	document						
XY100-U-OFF-128	8-A_AB.art							ger274x	document						

Job processed with the ODB++ data as the Preferred Import Format

Shows the RS274X, Excellon2 and IPC-356 data as PDF





#### Stop after AutoInput

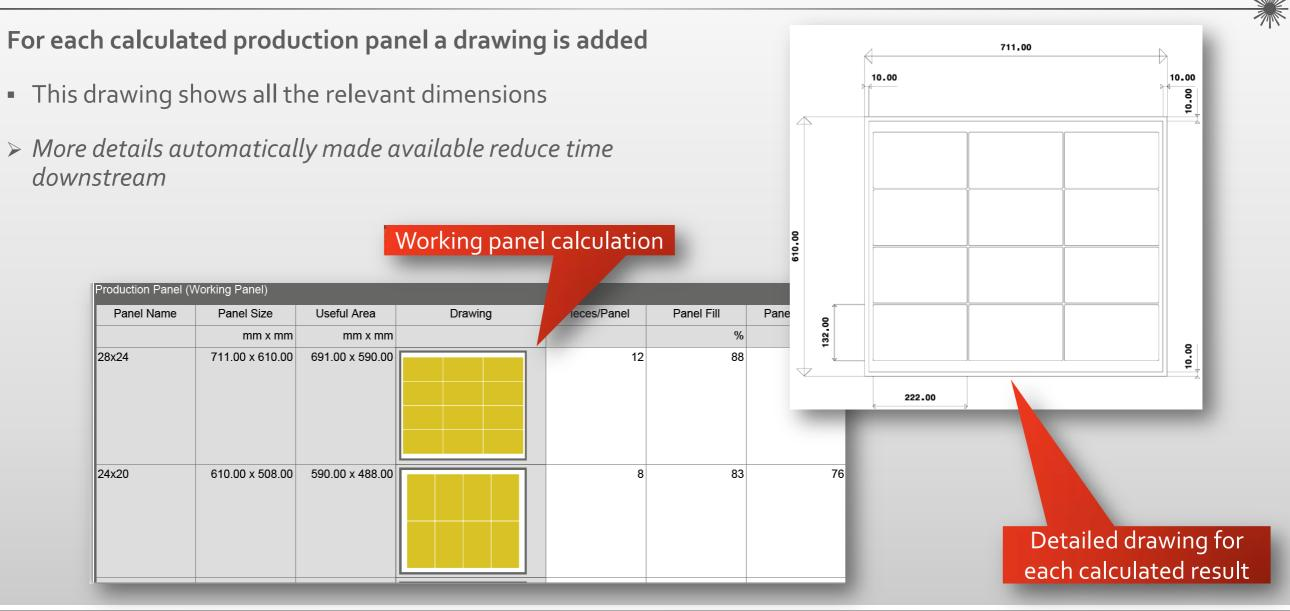


- A large customer in the US is using Integr8tor as part of their planning process. They have very complicated stackups for very high-layer count jobs that are often only documented in fabrication drawings.
- Rather then potentially process jobs with incorrect stackups, resulting in wasted time, they preferred to stop
  after the Input process to make sure the stackups are correct.
- A preference key has been introduced that allows to always stop the workflow after AutoInput to complete the job data before the analysis is started.
- > Allows for a smoother operation for those customers that have very complex, long-running data sets.



## QED

#### **Production Panel Drawings**





## QED

#### Drill and more...



- Plated drills that are missing a ring at the end of their span are now reported
  - > Catch potential design errors before they reach CAM
- NPTH holes hitting functional copper are now reported
  - Catch potential design errors before they reach CAM
- Extra information is available to clearly identify pad and corresponding tool sizes.
   This information is available in both Checkpoint as well as the UFD file for viewing with Ucam's View Errors.
  - Speeds up review of potential DfM issues
- Review of SMD Pad identification
  - > More accurate SMD Pads count



## Output Easier integration

- ODB++ output
  - ODB++ now supports both the V6 as well as V7 format. The required version can be defined in the preferences.
  - Uncompressed output can be generated
    - > Eliminates the Import step during import in the CAM system
  - More standard ODB++ shapes will be used in output
    - > Easier to handle in the CAM system
  - Native shapes are exported in ODB++, like for example diamond shapes
    - > Easier to handle in Genesis
  - The Gerber macro names are also be used in ODB++
    - > Mimics the behavior of Genesis
  - Attributes present in the incoming ODB++ data are now passed along during the output
    - > Results in the original step to truly be the original
- > All this results in a more robust integration

#### © Copyright Ucamco NV, Gent, Belgium

All rights reserved. This material, information and instructions for use contained herein are the property of Ucamco. The material, information and instructions are provided on an AS IS basis without warranty of any kind. There are no warranties granted or extended by this document. Furthermore Ucamco does not warrant, guarantee or make any representations regarding the use, or the results of the use of the software or the information contained herein. Ucamco shall not be liable for any direct, indirect, consequential or incidental damages arising out of the use or inability to use the software or the information contained herein.

The information contained herein is subject to change without prior notice. Revisions may be issued from time to time to advise of such changes and/or additions.

No part of this document may be reproduced, stored in a data base or retrieval system, or published, in any form or in any way, electronically, mechanically, by print, photo print, microfilm or any other means without prior written permission from Ucamco.

This document supersedes all previous versions.

All product names cited are trademarks or registered trademarks of their respective owners.

