Ucamco

Product Flyer

SOFTWARE

LASER PHOTO PLOTTERS

DIRECT IMAGERS

Stencil Toolbox

Prepare your stencil data in an efficient way

- Streamlined workflow saving you time and money
- Support for stencil specific shapes
- Independent from incoming data quality
- Exquisite recognition of pad shapes
- Instant overview on critical apertures
- Nano coating support
- Production drawing

Streamlined workflow saving you time and money

From reading your data and transformation of the openings to sorting for your laser cutting machine, all elements are included in this comprehensive Stencil Toolbox.

Support for stencil specific shapes

New pad types specifically useful for stencils are supported. Home plates, D-Shapes, Oblongs and even Crosses are supported.

Data quality independent

Even if input data are in bad shape. If this situation is detected, a sophisticated algorithm will analyze all openings in your stencil and see if the data can be improved. It will reconstruct the pads if needed. All within the specified tolerance.

Exquisite recognition of pad shapes

For the new pad types and in combination with the reconstruction of the pads, the recognition of standard types has improved immensely.

Instant overview on critical apertures

The stencil analysis module will show all critical apertures that need special attention. Aspect and Area ratios are both considered. Easy selection for further aperture change is possible.

Nano Coating support

Nano Coating adds non-sticking qualities to your stencil. Therefore higher Aspect- and Area ratios can be used. With one click Stencil Analysis will switch to Nano Coating mode.

Ucamco protects your investments

Ucamco has a longstanding tradition of protecting its customer's investments. **Stencil Toolbox** is no exception: it seamlessly works with your existing **UCAMX** installation and re-uses all of the available software set-ups or precious automation that you have diligently gathered and carefully maintained over the years.

Ucamco NV Bijenstraat 19, 9051 Gent, Belgium Tel: +32 9 216 99 00 - Fax: +32 9 216 99 12 E-mail: <u>info@ucamco.com</u>- Web: <u>www.ucamco.com</u>

MARKETS

Rigid PCB Mfr ✓ Flex PCB Mfr ✓ Flex-Rigid PCB Mfr ✓ HDI PCB Mfr ✓ PCB Masslam Mfr ✓ PCB Equipment Mfr ✓ PCB Traders ✓ PCB Designers ✓ PCB Test Centers ✓ IC Packaging ✓ Chemical Milling ✓ High Resolution Graphic Arts ✓ Flat Panel Display ✓

PRODUCT FAMILIES

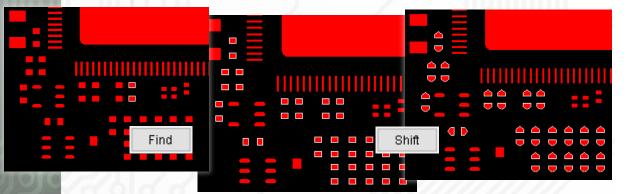
CAM ✓ PreCAM and Engineering ✓ Electrical Test Equipment Front Ends Format Converters & RIP's OEM Software

Laser Photo Plotters Direct Imagers



Search&Replace for home-plates

Easily identify pad combinations to transform them into home-plates.



Identify critical pads

Highlight your critical pads with a single click.

📕 Stencil A	nalysis -	Stencil-top										
Aperture S	Stencil To	olbox										
Thickness:		130	🗌 🗆 Nano Coat	ng								Þ
Nr	Name	Definition		FT	Max. FT	Area	APV	FLV	H-Div	V-Div	F/R	
31		BOX,0.25,0.4,R=0.1	25:0.125	130	121	0.086585	1.923075	0.61365			10	
32		BOX,0.4,0.25,R=0.1	25:0.125	130	121	0.086585	1.923075	0.61365			6	
49		BOX,0.19,1.025,R=	0.095:0.095	130	125	0.187005	1.46154	0.63456			64	
50		BOX,1.025,0.19,R=	0.095:0.095	130	125	0.187005	1.46154	0.63456			64	
0		COM,1.201425,0.1	98205	130	132	0.230945	1.524655	0.672075			7	
36		BOX,0.27,0.45,R=0	135:0.135	130	133	0.105855	2.076925	0.67394			12	
0		COM 1 100085 0 00		4:00	4.2.4	0 000075	4 510575	0.07040			2	

Gerber Format

Convey your design intent from CAD to CAM The Gerber format now offers support for CAD netlist, Nested Step & Repeat and Fabrication documentation

Scan this QR code to find:

- Gerber format info
- Gerber Reference Viewer
- Gerber format Specification



smallest openings on the PCB.

production drawing

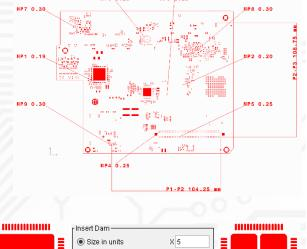
Create a production drawing with

measurements pinpointing the

Out of the box

Split large openings

Large openings need to be split. do so!




Y 5

Insert

Paste amounts and stability are the keywords here. Now you have an easy-to-use toolbox to





© Copyright Ucamco NV, Gent, Belgium

All rights reserved. No part of this document or its content may be re-distributed, reproduced or published, modified or not, in any form or in any way, electronically, mechanically, by print or any other means without prior written permission from Ucamco. The information contained herein is subject to change without prior notice. Revisions may be issued from time to time. This document supersedes all previous versions. Ucamco does not grant a license to the intellectual property contained in this document by publishing or otherwise providing it. The material, information and instructions herein are provided AS IS, without warranty of any kind. Ucamco does not warrant, guarantee or make any representations regarding the use, the inability to use or the results of the use of the information, representation or other affirmation of fact contained herein. Ucamco shall not be liable for any direct, indirect, consequential or incidental damages arising out of the use or inability to use the information contained herein. All product names cited are trademarks or registered trademarks of their respective owners.